Robbils Science FREE


By: Mrs. Thompson's Treasures





INTRODUCTION:

Read any nonfiction book about rabbits. Here are a few suggestions:



Create a can Can-Have-Are chart. Example:



- dig burrows
- hop
- eat grass
- molt



- long ears
- strong legs
- short bushy tail



- mammals
- social
- good pets
- different than hares

Students will use the Can-Have-Are chart to complete the writing page (3 options). You can direct them to choose a word or two from each section to write about rabbits. Then they can color the page.

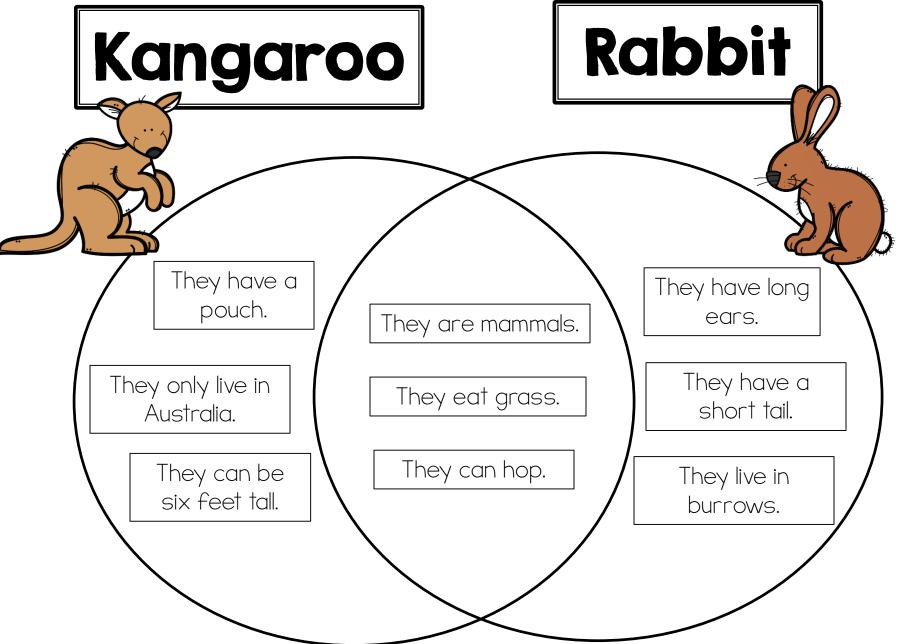
LABEL A RABBIT

Students can practice labeling a rabbit with the center activity and/or cut and paste version.

RODDIS Lesson Plans

VENN DIAGRAM

Make a class Venn diagram to compare rabbits and kangaroos I've given some sentences you can use, but feel free to write your own as well. You can read a sentence and have the class decide where it goes, or you can let the class come up with their own sentences that fit into each category. An example is shown below. There is also a student page where they can make their own diagram.




EMERGENT READER

Students will color, cut, and staple together the emergent reader. Read it with them first, then have them practice reading on their own or with a partner.

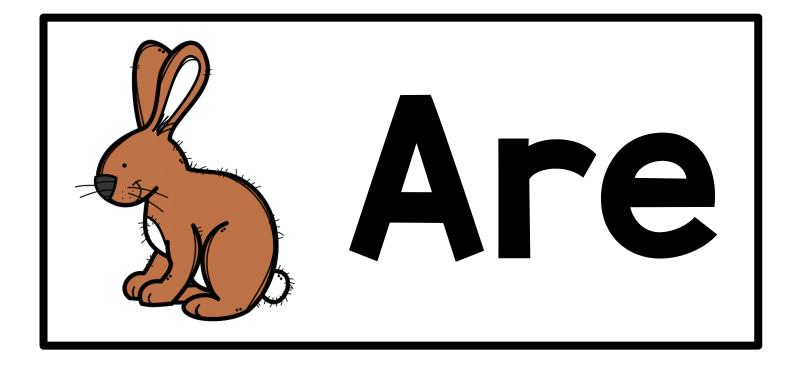
Rabbits



Rabbits are small mammals that are found in many places around the world. More than half of the rabbits in the world live in North America. Most rabbits live in holes in the ground called burrows. They eat grass and vegetables. Rabbits live in groups called colonies. They also can make great pets!







Labels for Can-Have-Are chart


Name	R A B B I T S	مرب ا
Gb	H ave	
		©Mrs. Thompson's Treasures

Name
Rabbits
Rabbits can
Rabbits have Rabbits are

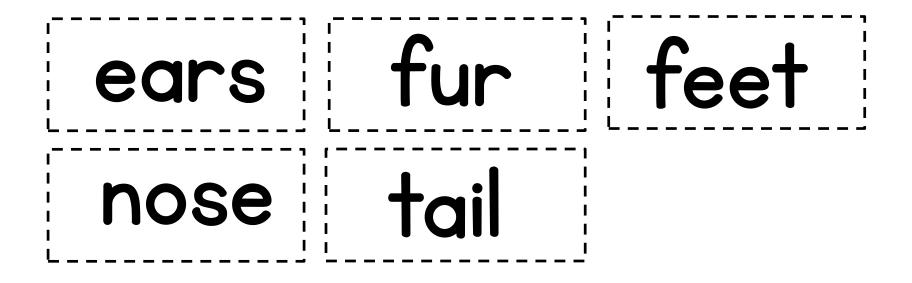
OMrs. Thompson's Treasures


Rabbits

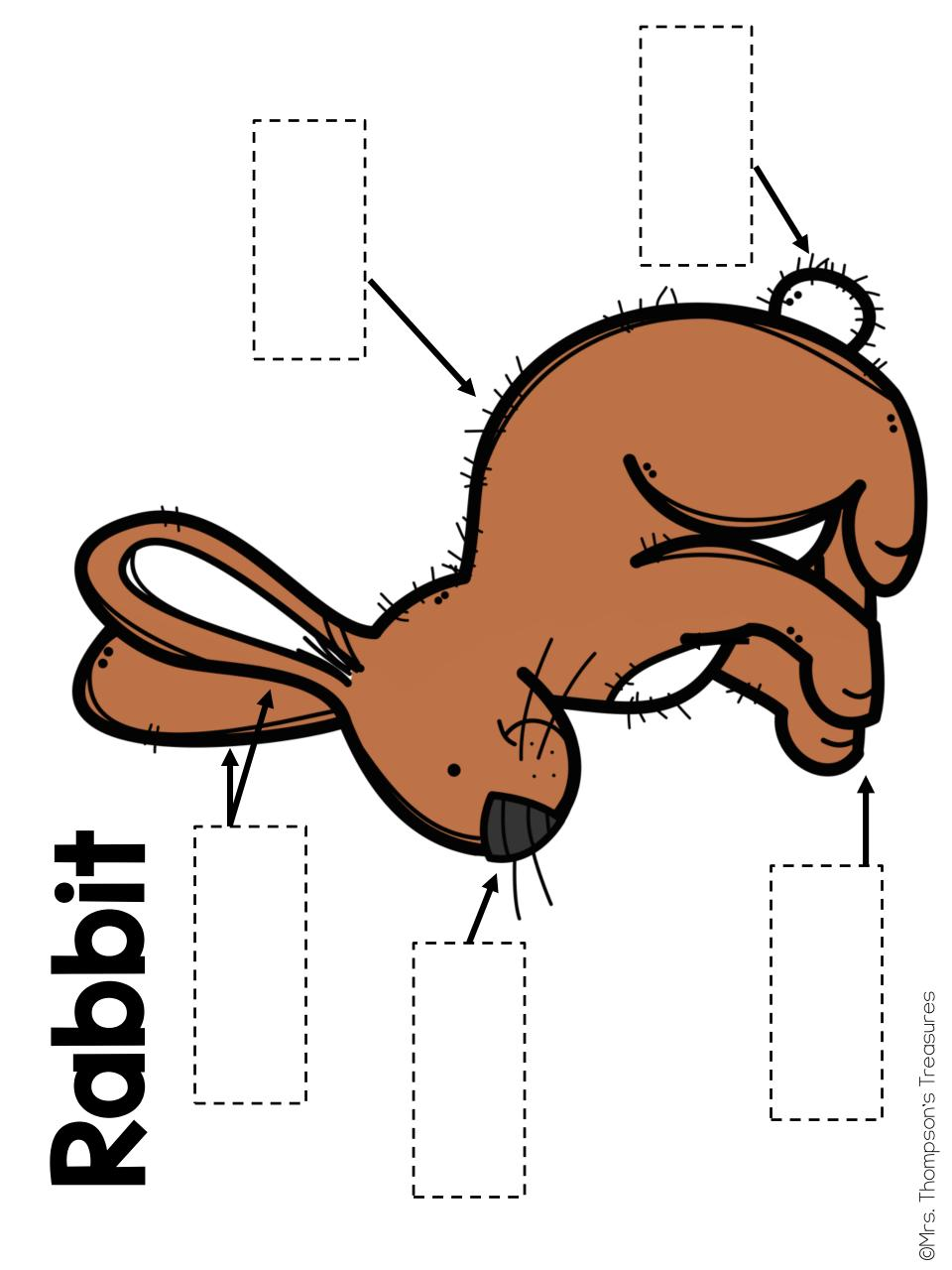
©Mrs Thompson's Treasures



Print and laminate this page and the next. Cut out the labels and put in a science center. Students will put the words in the correct space. Add Velcro dots if desired. Cut out the example below for students who need extra help to look at.









Label a Rabbit

Trace the words at the bottom. Cut out the squares and glue them in the right spot to label the rabbit. Color the picture.




©Mrs. Thompson's Treasures



Name _____


Label a Rabbit

Label the rabbit, using the words at the bottom.





fur ears tail feet nose

Venn Diagram

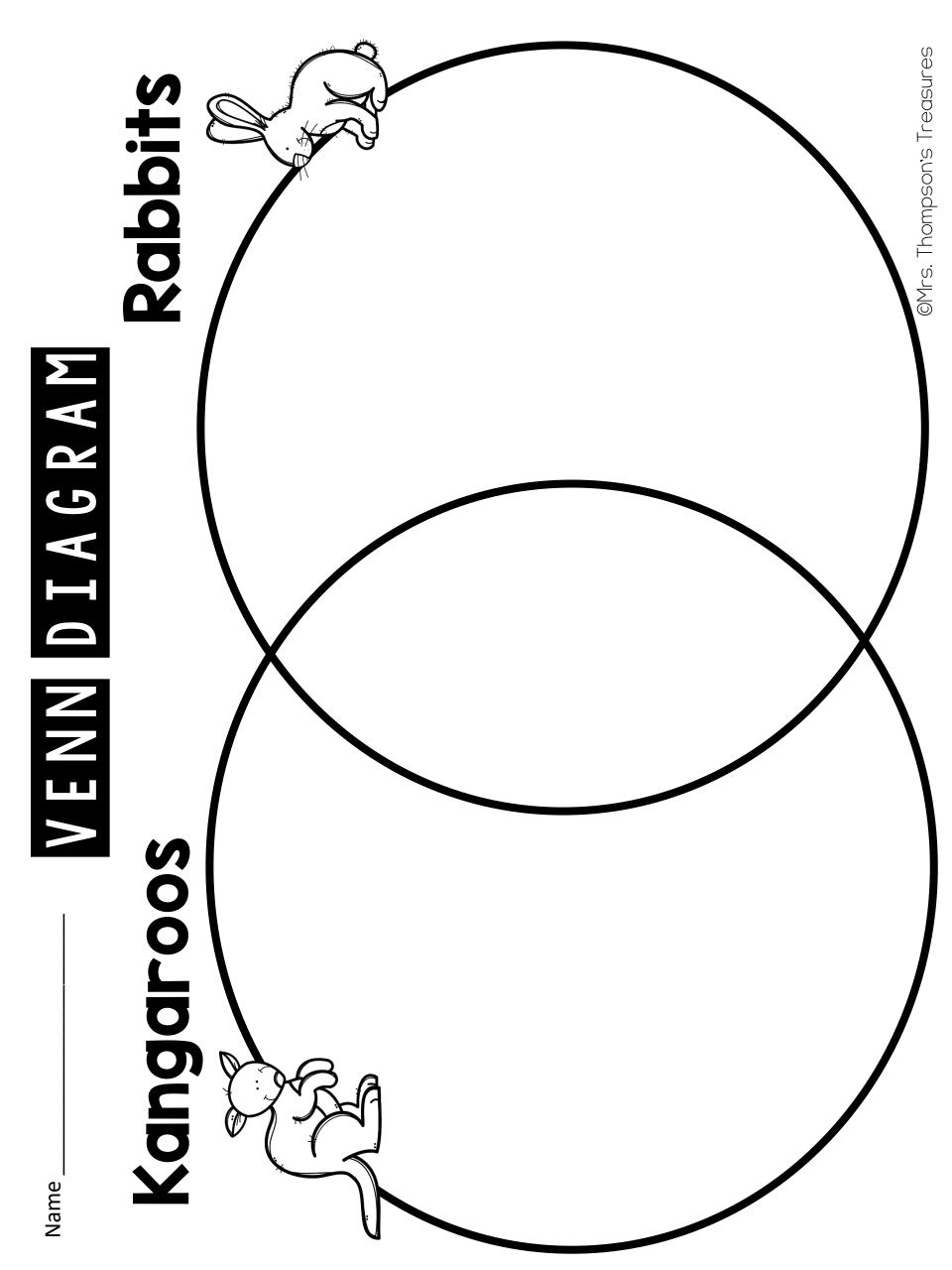



Venn Diagram






They are mammals.
They eat grass.
They can hop.
They have a pouch.
They only live in Australia.
They can be six feet tall.
They have long ears.
They have a short tail.
They live in burrows.







They live in colonies.

5



They dig burrows.



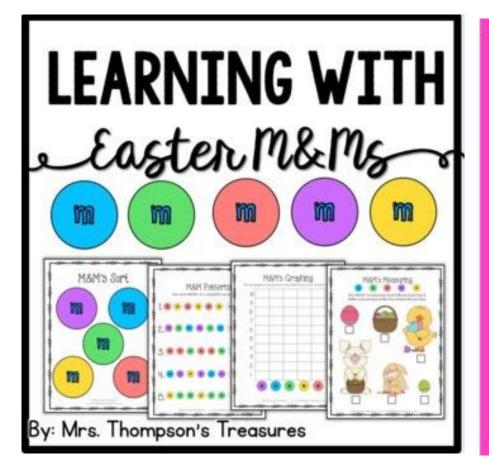
Most rabbits live in North America.

I can draw a rabbit.

©Mrs. Thompson's Treasures


6

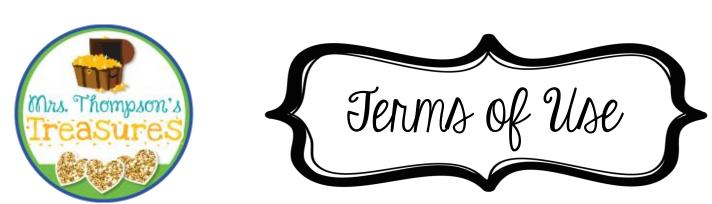
For more Spring/Easter learning, you may like these:











Please note, this product is for personal classroom use by a single teacher. If you would like to share this resource with others, please direct them to my site so they can download it from there. Thanks for your help!

You may:	You may not:
•Use this item for your own	•Give this item to others
personal use	•Copy this item for use by
•Use this item for your own	others
classroom and students	•Post this item on a website
•Make copies for use in your	•Copy or modify any part of
classroom and students	this item to offer others for
	free or for sale

©2018 Lauren Thompson, Mrs. Thompson's Treasures. All rights reserved. Permission is granted to copy for personal classroom use. Copying any part of this product and placing it on the internet in any form is strictly forbidden. Doing so is a violation of the Digital Millennium Copyright Act (DMCA)

Fonts & Clip Art Credit

